

Astute Dividend Maximiser Fund

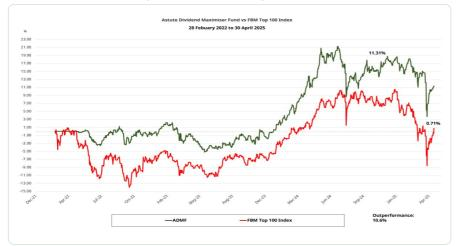
April 2025

OBJECTIVE

To provide regular income and capital appreciation via the Funds' investments in Malaysia and Asia Pacific.

FUND PERFORMANCE BREAKDOWN

Performance chart since inception (Source: Bloomberg)



Cumulative Performance (%)	YTD	1 Month	3 Months	6 Months	1 Year	3 Year	Since Inception
Fund	-5.65	-2.90	-3.51	-3.19	-1.70	+11.33	+11.31
Benchmark	-8.82	+0.73	-3.38	-5.33	-2.77	+0.58	+0.71
Calendar Year Performance (%)			Dividend I	/laximiser F	und	Ве	nchmark*
YTD 2025 @ 30.04.2025				-5.65			-8.82
2024			+	17.62			+16.98
2023				+0.42			+0.63
Since inception (28.02.2022)			+	11.31			+0.71

HISTORICAL DISTRIBUTIONS **Distribution** (ex-date)

IN/A		

Distribution / Unit N/A

Unit Split

N/A

4.6%

SPECIFIC RISKS

Security risk. Equity related product risk. Credit or default risk, Interest rate risk, Currency risk, Income distribution risk, Securities lending risk and Risk associated with investment in structured products.

FUND FACTS

Launch Date 28 February 2022

Category / Type Equity / Income & Growth

FEES & CHARGES

Sales Charge Up to 3.00% of NAV/unit

Management Fee 1.50% p.a of NAV

Trustee CIMB Commerce Trustee Berhad **Trustee Fee** 0.05% p.a of NAV

TRANSACTION DETAILS

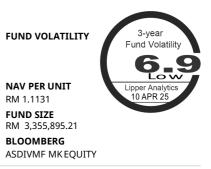
Min Initial Investment Cash = RM 5.000

Min Additional Investment Cash = RM 1.000

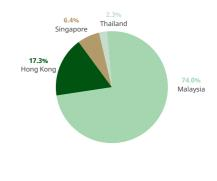
FUND NAV	NAV	Date
High	1.1870 Sen	07.01.2025
Low	1.0369 Sen	09.04.2025

BENCHMARK *

FTSE Bursa Malaysia Top 100 Index



COUNTRY ALLOCATION



Planta Liquid

FUND ALLOCATION

Consumer Prod & Serv.

Financial Services		19.2%	Industrial Prod & Serv.	4.5%
Plantation		17.2%	REITS	4.4%
Liquidity	14.	.6%	Communication	4.3%
Materials	5.8%			
Trading & Services	4.8%			
TOP 5 HOLDINGS				
HOIDIDOS		C.	octor	0/

20.6% Energy

Holdings	Sector	%
United Plantations	Plantation	8.26
Alliance	Financial Services	8.16
Innoprise	Plantation	6.48
Hong Leong Industries	Consumer Products & Services	6.25
Zijin Mining	Materials	6.10

Disclosure Statements: Based on the Fund's portfolio returns as at 10 April 2025, the Volatility Factor (VF) for this Fund is 6.9 and is classified as 'Low' (source: Lipper), 'Low' includes funds with VF that are above 4.99 but not more than 9.215. The VF means there is a possibility for the Fund in generating an upside return or downside return around this VF. The Volatility Class ("VC") is assigned by Lipper based on quintile ranks of VF for qualified funds. VF is subject to monthly revision and VC will be revised every six months. The Fund's portfolio may have changed since this date and there is no guarantee that the Fund will continue to have the same VF or VC in the future. Presently, only funds launched in the market for at least 36 months will display the VF and its VC. A copy of the Information Memorandum dated 28 February 2022 and the Product Highlights Sheet ("PHS") have been registered and lodged with the SL. CA PHS highlighting the key features and risks of the Fund is available and investors have the right to request for a PHS. Investing are divised to obtain, read and understand the Information Memorandum and the PHS before investing and to consider the fees and charges involved. The Information Memorandum and the PHS cone be obtained from our office, our authorised distributors, consultants or representatives. Any issue of units to which the Information Memorandum dut application Form referred to and accompanying with a copy of the Information . Memorandum

Warning Statements: This fact sheet has not been reviewed by the Securities Commission Malaysia ("SC"), Federation of Investment Managers Malaysia ("FIMM") and Employees Provident Fund ("EPF"). The SC, FIMM and EPF Warning Statements: This fact sheet has not been reviewed by the Securities Commission Malaysia ("SC"), Federation of Investment Managers Malaysia ("FIMM") and Employees Provident Fund ("EPP"). The SC, FIMM and EPP are not in any way associated with this fact sheet, The SC, FIMM and EPP are not responsible for this fact sheet, and are not in any way associated with this fact sheet. The SC, FIMM and EPP are not responsible for the contents here in and do not make any representation on the accuracy or completeness of this fact sheet, either in whole or in part. Where unit trust loan financing is available, you are advised to read and understand the contents here in and do not make any representation on the accuracy or completeness of value per unit will be reduced from pre-unit split Advictions payable, if any, may go down as well as up. Where a unit split/distribution is declared, you are advised that following the issue of additional units/distribution, the net asset value per unit will be reduced from pre-unit split AdV/cum-distribution NAV Alve-xdistribution NAV Mhere a unit split is declared, the value of your investment in Malaysian Ringgit will remain unchanged after the distribution of the additional units. The past performance of the Fund should not be taken as an indicative of its future performance.

The specific risks of the Fund are security risk, equity related product risk, credit or default risk, interest rate risk, currency risk, income distribution risk, securities lending risk and risk associated with investment in structured